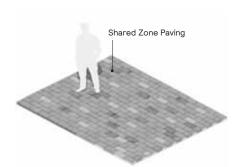
QUEENSTOWN TOWN CENTRE PUBLIC REALM DESIGN GUIDELINES

Part D Design Details

D1 Paving Finishes



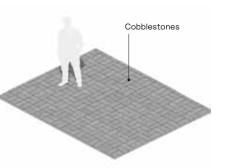
P01 Stone Paving - Carriageway

Historic Core Carriageway Paving

 $300 \ x \ 150 \ x \ 80 \mbox{mm}$ Stone pavers. Light,mid and dark finish (Rigid Base)

100mm min. Reinforced Concrete Slab on Compacted Base Course & Subgrade

30mm Steintec Tuffbed Bedding Mortar - Steintec Tuffgrout Jointing Mortar



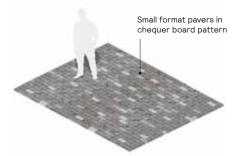
P02 Stone Paving - Footpath

Historic Core Footpath Paver

200 x 100 x 45mm cobblestones (Rigid Base)

100mm min. Reinforced Concrete Slab on Compacted Base Course & Subgrade

30mm Steintec Tuffbed Bedding Mortar - Steintec Tuffgrout Jointing Mortar



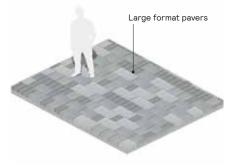
P03 Stone Paving - Laneway

Historic Core Laneway Paving

200 x 100 x 75mm pavers. (Rigid Base)

100mm min. Reinforced Concrete Slab on Compacted Base Course & Subgrade

30mm Steintec Tuffbed Bedding Mortar - Steintec Tuffgrout Jointing Mortar



P04 Lakeview Paving - Shared Surface

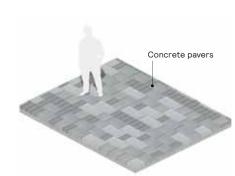
Lakeview Carriageway Paving

150 x 300 x 75mm Stone pavers 300 x 300 x 75mm Stone pavers 600 x 300 x 75mm Stone pavers

100mm min. Reinforced Concrete Slab on Compacted Base Course & Subgrade

30mm Steintec Tuffbed Bedding Mortar - Steintec Tuffgrout Jointing Mortar

D1 Paving Finishes




P05 Lakeview Paving - Footpath

150 x 300 x 45mm Stone pavers 300 x 300 x 45mm Stone pavers 600 x 300 x 45mm Stone pavers

100mm min. Reinforced Concrete Slab on Compacted Base Course & Subgrade

30mm Steintec Tuffbed Bedding Mortar - Steintec Tuffgrout Jointing Mortar

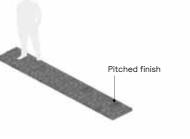


P06 Lakeview Paving - Laneway

100 x 200 x 75mm Stone pavers 200 x 200 x 75mm Stone pavers 400 x 200 x 75mm Stone pavers

100mm min. Reinforced Concrete Slab on Compacted Base Course & Subgrade

30mm Steintec Tuffbed Bedding Mortar - Steintec Tuffgrout Jointing Mortar



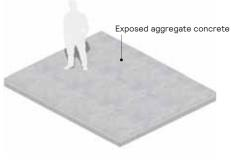
P07 Stone Delineator Strip

150 x 300 x 75mm Dark Stone Pavers in 600mm wide band.

+- 5mm Pitched finish.

100mm min. Reinforced Concrete Slab on Compacted Base Course & Subgrade

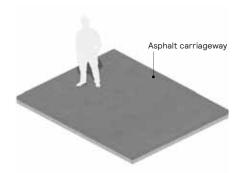
30mm Steintec Tuffbed Bedding Mortar - Steintec Tuffgrout Jointing Mortar



P08 Concrete

100mm min. thickness reinforced insitu exposed aggregate concrete with black oxide additive for tonal variation

D1 Paving Finishes



P09 Asphalt

Asphalt carriageway to (QLDC) Standards



P10 Lakefront Paving

 $200 \ x \ 100 \ x \ 45 \text{mm}$ Concrete unit. Sandy colour to match existing (Rigid Base).

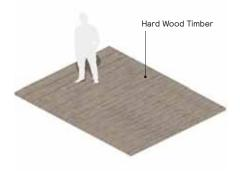
100mm min. Reinforced Concrete Slab on Compacted Base Course & Subgrade

30mm Steintec Tuffbed Bedding Mortar - Steintec Tuffgrout Jointing Mortar



P11 Hoggin

75mm Thick layer of compacted bound aggregate paving



P12 Timber Deck

Sustainably sourced hardwood timber to match existing. Anti-slip treatment.

D1 Paving Finishes

_

_



P15 Heritage Mats

'Black crystal granite' 40mm thick flagstone with sawn finish to all sides.

Select sandblasted text 3mm deep. Text and Content varies. Text to be provided by QLDC Heritage

D1 Paving Finishes

_

_

P01 - Stone Paving - shared surface


Light grey stone module_

Granite 342 'Light Grey' (or similar approved) saw cut with brushed flame finished wearing surface. Arris to exposed leading edges. (Finish subject to slip testing) Mid grey stone module_


Granite 654 'Mid Grey' (or similar approved) saw cut with brushed flamed finished wearing surface. Arris to exposed leading edges. (Finish subject to slip testing)


Dark grey stone module_

Type B 'Dark Grey' Basalt (or similar approved) saw cut with brushed flamed finished wearing surface. Arris to exposed leading edges. (Finish subject to slip testing)



K03 - Concrete Dish Channel







D2 Street Furniture Seating - Benches

_

_

Outline Specification _

Select Grade Hardwood Timber Slats with Natural oil Finish. Solid dark stone block, honed finish with graffiti guard.

Select Metal Frame - Select Grade Hardwood Timber Slats with Natural oil Finish. Surface or Sub-surface mounted.

Precast reinforced concrete, light sandblast finish with concrete sealer / graffiti guard. Surface or subsurface mounted (Concrete base only on F01/A, F03/A, F04/A).



F 0 1 F01A F 0 2 F02A F 0 3 FO3A F 0 4 F04A Seat Type 1 - Historic Core Seat Type 1A - Historic Core Seat Type 2A - Town Centre Seat Type 3 - Lakefront Seat Type 3A - Lakefront Seat Type 4A - Lakeview Seat Type 2 - Town Centre Seat Type 4 - Lakeview Timber bench with backrest. 1200mm l x 450mm w x 450mm h. 1200mm l x 450mm w x 450mm h. 4000mm length x 450mm 1200mm l x 450mm w x 450mm h. 4000mm length x 450mm 4000mm length x 450mm 1200mm l x 450mm w x 450mm h. 4000mm length x 450mm width width x 450mm high. width x 450mm high. width x 450mm high. x 450mm high.

D2 Street Furniture Seating Arrangement





Bench Pair 2 x F01A Bench Seat and Bench F01 Seat and F01A Bench



Small 'L' F01 Seat and F01A Bench



Large 'L' F01 Seat and 2 x F01A Bench



'U' F01 Seat and 2 x F01A Bench



5 x F05 UNITS



3 x F05 UNITS



2 x F05 UNITS

D2 Street Furniture Seating - Stools

_

F 0 5

Seat Type 5 - Stools

Small concrete stools. 400mm d x 400mm h x 400mm w.

Precast reinforced concrete with varying black oxide additive. Light sandblast finish with select concrete sealer / graffiti guard. Surface or sub-surface mounted.

PLAN





D2 Street Furniture Lakefront Seating

-

_

F 0 6 A



Seat Type 6A - Timber lounger Small Timber lakefront lounger

1500mm w x 1500mm l x 450-950mm h.

Select Grade Hardwood Timber Slats with Natural oil Finish.

Select Metal Frame - Select Grade Hardwood Timber Slats with Natural oil Finish. Surface or Sub-surface mounted.




Seat Type 6B - Timber lounger Medium

Timber lakefront lounger 1500mm w x 4000mm l x 450-950mm h.

Select Grade Hardwood Timber Slats with Natural oil Finish.

Select Metal Frame - Select Grade Hardwood Timber Slats with Natural oil Finish. Surface or Sub-surface mounted.



Seat Type 6C - Timber lounger Large

Timber lakefront lounger 1500mm w x 6500mm l x 450-950mm h.

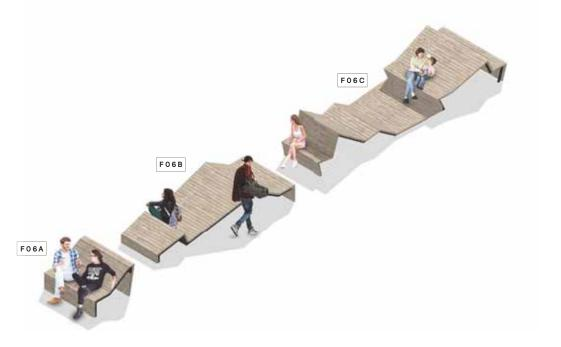
Select Grade Hardwood Timber Slats with Natural oil Finish.

Select Metal Frame - Select Grade Hardwood Timber Slats with Natural oil Finish. Surface or Sub-surface mounted. **Seat Type 7 - Timber bench** Solid Timber Lakefront Bench 450mm w x 3000mm I x 450mm h.

Select Grade Hardwood Timber element.

QUEENSTOWN TOWN CENTRE PUBLIC REALM DESIGN GUIDELINES DESIGN DETAILS

_





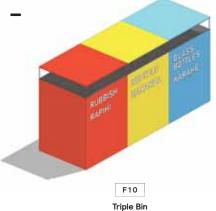
PLAN





Queenstown Town Centre_ Public Realm Design Guidelines_ Version 7_ 14 June 2018_

D3 Street Furniture Proprietary



Standard Queenstown Rubbish/Recycling/ Glass Enclosure. Fits 3 x 240L Wheelie bin. Powder coated mild steel body and lid. Surface mounted, locking door. Wasteminz colours, logos and multi-lingual.

These bins are currently being trialled by QLDC and have received good feedback to date.



BR_02 - Supplier Walkspace. Bead blasted stainless steel 304 pipe. 50mm diam x 1000mm w x 900mm h. Surface or subsurface mounted.

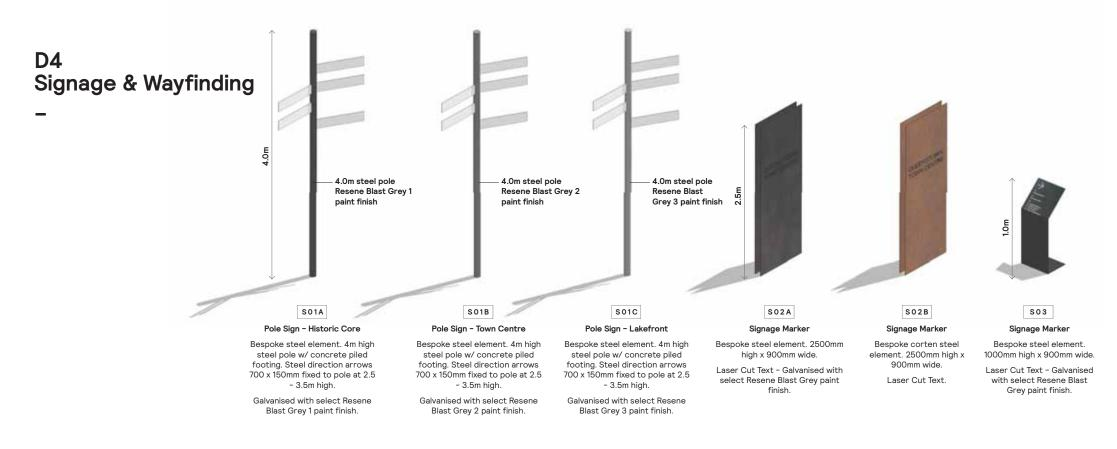
F11

Bike rack



F12 **Drinking Fountain**

DF02 - Supplier Walkspace. 316 Stainless steel fabrication. Enware plumbing hardware. 575mm d x 150mm w x 775mm h. Wheelchair accessible. Water bottle refill and dog bowl options. Surface or subsurface mounting.





QUEENSTOWN TOWN CENTRE PUBLIC REALM DESIGN GUIDELINES **DESIGN DETAILS**

D6 Lighting Strategy

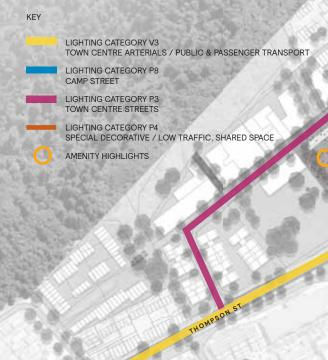
The Street lighting of the Town Centre Arterials, Shotover and Stanley Street will be to a V3 Category. This will be achieved using Light Types L01, L02, L03 and L04.

Camp Street lighting will be to a P8 Category and achieved using both L01 and L01A.

The Town Centre Streets lighting will be to a P3 Category. This will be achieved using both street and pedestrian optics - specific to Character Zones (Refer Section C2).

The low traffic / shared spaces in the Historic Core will have lighting to a P4 Category. This will be achieved using both L01 and L01A.

Amenity Highlights will be provided as shown and within the shared spaces. This will be achieved using the fittings outlined above and supplemented with both L10 Catenary Lighting and L11 Wall mounted lighting.



QUEENSTOWN TOWN CENTRE RECREATION GROUND COMMUNITY EART PRECINCT

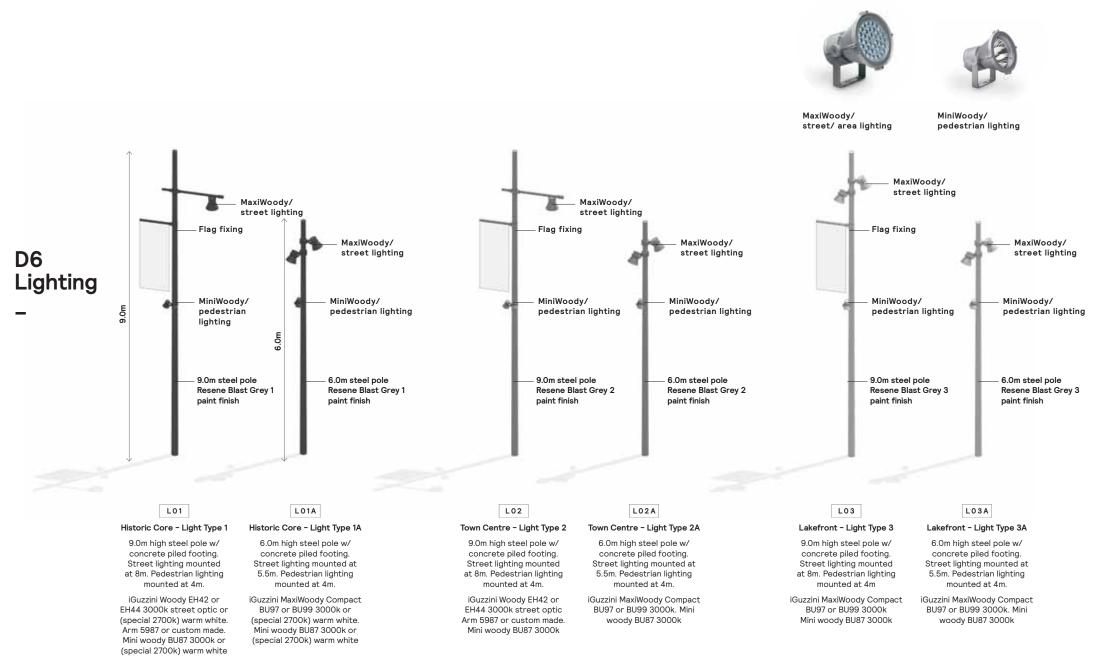
BRUNSWICK S

0 03

QUEENSTOWN

ATION

D



D6

Lighting



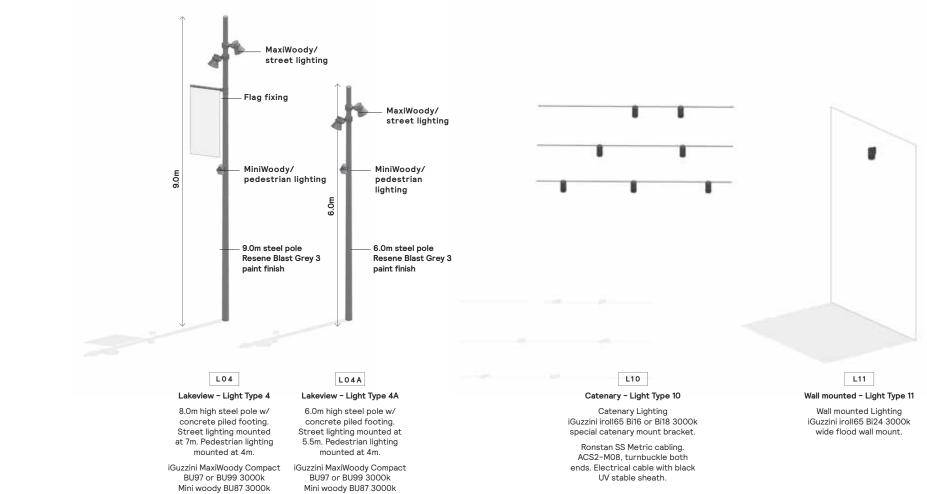




MaxiWoody/ street/ area lighting

MiniWoody/ pedestrian lighting

iRoll catenary / wall lighting



www.landlab.co.nz

QUEENSTOWN TOWN CENTRE PUBLIC REALM DESIGN GUIDELINES DESIGN DETAILS

_

D7 Drainage Infrastructure

