

OVERALL CONCEPT 1 Scale: 1:250



Creo Unit 2/68 Mclaughlins Road, Wiri, Auckland Ph: 09 320 4604 Email: info@creospace.co.nz Website: creospace.co.nz

# Copyright Act 1994

This design and the associated intellectual property remains the property of Creo and cannot be shared outside the school without written permission from Creo. ROJECT

Hāwea Flat Playground, McPhee Park

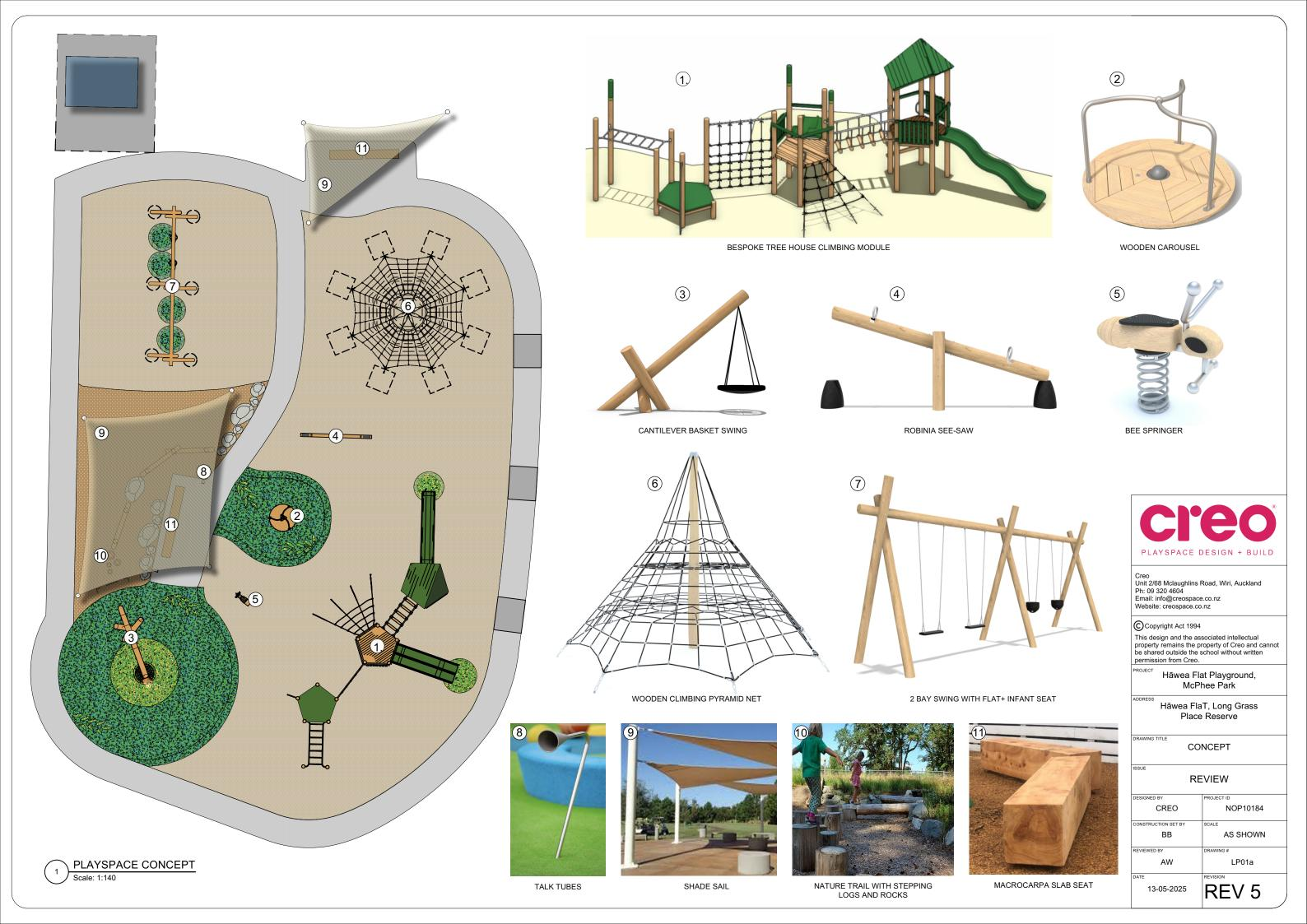
Hāwea FlaT, Long Grass Place Reserve

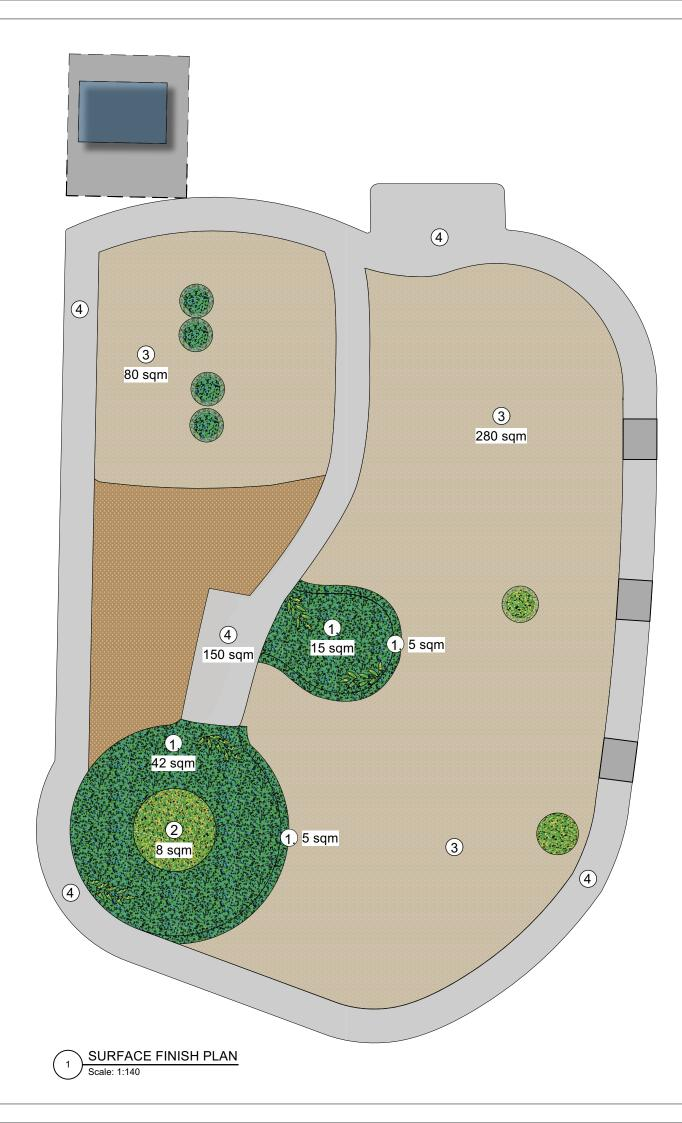
ADDRES

CONCEPT


REVIEW

DESIGNED B CREO NOP10184 CONSTRUCTION SET BY SCALE AS SHOWN BB VIEWE AW LP01 REV 5 13-05-2025





PNP SURFACING AREA: 67 sqm





Bright Green Dark Green RH11 RH12 Turquoise RH26

PNP SURFACING AREA: 8 sqm



20% 40%

Bright Yellow Bright Green Dark Green Black RH41 RH11 RH12

WOODCHIP CUSHIONFALL AREA: 360 sqm



CONCRETE AREA: 150 sqm





ROJECT

Creo Unit 2/68 Mclaughlins Road, Wiri, Auckland Ph: 09 320 4604 Email: info@creospace.co.nz Website: creospace.co.nz

Copyright Act 1994

This design and the associated intellectual property remains the property of Creo and cannot be shared outside the school without written permission from Creo.

Hāwea Flat Playground, McPhee Park

Hāwea FlaT, Long Grass Place Reserve

FINISHES/COLOURS PLAN

## SSUE

### REVIEW

DESIGNED E NOP10184 CREO CONSTRUCTION SET BY SCALE AS SHOWN BB VIEWEI LP03 AW REV 5 13-05-2025